# KHSAA Basketball - Game Box Score Johnson Central Eagles vs. Jeffersontown Chargers

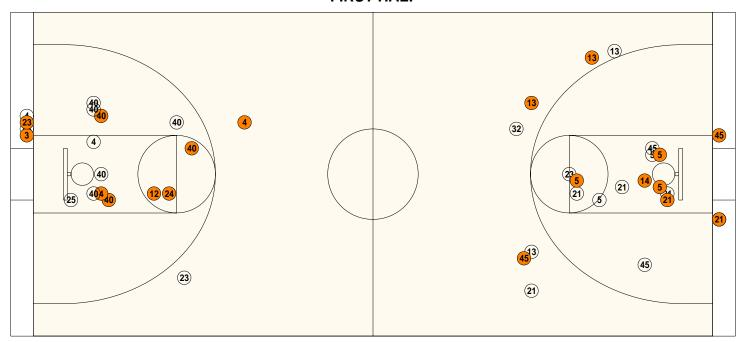
Date: 03/15/2006 Time: 6:30 pm Site: Rupp Arena-Lexingtonk, KY Attendance: N

					Visitors	: Jeffersonto	own Charge	ers						
Name	Р	FG	3 Pt	FT	PTS	ORB	DRB	TR	PF	AST	TO	BS	ST	MIN
Rodney Trowel		0/0	0/0	0/0	0	0	0	0	0	0	1	0	0	0:38
Takorey McInto	sh	1/1	0/0	0/0	2	0	0	0	0	0	0	0	0	0:38
* Ceedrick War	е	4/7	0/0	9/12	17	1	5	6	2	1	4	0	2	22:03
Dallas Hardin		0/0	0/0	0/0	0	0	0	0	0	0	0	0	0	0:38
* Nick Gagel		5/7	3/5	0/0	13	1	1	2	1	0	0	0	1	18:33
* Thomas Colei	man	5/6	0/0	2/5	12	0	5	5	2	0	2	3	1	23:57
* Rashad Base	У	3/9	0/1	1/1	7	1	2	3	3	4	7	0	1	26:58
Dean Pierrot	•	0/1	0/0	0/0	0	1	0	1	0	1	0	0	0	4:06
Buddie Rice		1/2	0/0	2/2	4	0	2	2	0	4	2	0	0	19:16
Don Richardson	n	1/2	0/1	0/0	2	0	2	2	2	0	2	0	1	15:29
Brandon Casor	1	0/0	0/0	0/0	0	0	0	0	0	0	0	0	0	0:26
* Dale Easley		5/9	1/2	0/0	11	0	2	2	1	2	5	0	2	27:18
Jordan Reves		0/0	0/0	0/0	0	0	0	0	0	0	0	0	0	DNP
Dee Stanton		0/0	0/0	0/0	0	0	0	0	0	0	0	0	Ō	DNP
Team		0,0	0,0	0,0	ŭ	1	1	2	ŭ	ŭ	ŭ	ŭ	Ū	2
Totals		25/44	4/9	14/20	68	5	20	25	11	12	23	3	8	160
	Total FG 3 PT FG	1st Half 1st Half		12/24 3/7	50.0% 42.9%	2nd Half 2nd Half	13/20 1/2		5.0% 0.0%	Game Game	25/44 4/9	56.8% 44.4%		
	Free Throws	1st Half		4/5	80.0%	2nd Half	10/15		6.7%	Game	14/20	70.0%		
					Home:	Johnson Ce	entral Eagle	es						
Name	Р	FG	3 Pt	FT	PTS	ORB	DRB	TR	PF	AST	то	BS	ST	MIN
* Tyler Whitake	r	0/1	0/0	0/0	0	0	0	0	1	2	6	0	0	15:33
Justin Murray		2/2	1/1	2/2	7	0	1	1	0	0	5	0	1	15:13
* Jamie McCart	v	4/12	3/5	1/3	12	0	2	2	2	1	2	0	2	27:52
John Turner	.,	0/0	0/0	0/0	0	0	0	0	0	0	0	0	0	DNP
Justin Blanton		2/5	1/3	0/0	5	Ö	0	0	1	3	2	Ö	Ö	12:29
Zach Sergent		0/0	0/0	0/0	0	0	0	0	0	0	0	0	0	0:38
Joe Whitaker		0/0	0/0	0/0	0	0	0	0	0	0	0	0	0	1:48
* Ryan Fannin		1/1	0/0	2/2	4	1	3	4	2	0	0	1	2	20:52
* Jesse Meek		1/3	0/2	0/0	2	0	2	2	3	0	2	0	0	12:25
Sean Music		1/2	0/0	0/0	2	Ö	0	0	2	1	3	0	1	9:42
Ian Welch		4/7	1/1	0/0	9	1	4	5	2	0	0	Ö	4	13:43
* Kyle Rice		4/10	0/0	0/0	8	0	4	4	5	1	3	Ö	0	21:12
Shawn Johnson	n	0/1	0/0	0/0	0	1	0	1	1	0	1	Ö	0	5:41
Josiah Reno		0/0	0/0	0/0	0	0	0	Ö	0	0	0	0	0	0:26
James Blanken	shin	0/0	0/0	0/0	0	0	0	0	0	0	0	0	0	1:48
Jeremy Bratton	•	0/0	0/0	0/0	0	0	0	0	0	0	0	0	0	0:38
Team		0/0	0/0	0/0	U	1	0	1	U	U	U	O	U	0.50
Totals		19/44	6/12	5/7	49	4	16	20	19	8	24	1	10	160
	Total FG	1st Half		9/19	17.4%	2nd Half	10/25	40	0.0%	Game	19/44	43.2%		
	3 PT FG	1st Half		1/2	50.0%	2nd Half	5/10	50	0.0%	Game	6/12	50.0%		
	Free Throws	1st Half		1/3	33.3%	2nd Half	4/4	10	00%	Game	5/7	71.4%		
		Jtow	n Jo	Cent			Jtown .	JCent			Jto	wn JCent		
	Free Throw Pts	14		5 3P	t Points		12	18	Pts/Pos	session	0.	97 0.73		
	Pts off Turnovers	25			d Chance		0	2	Pts off I			8 23		
	Total Rebounds	25			am Rebou		2	1	Dead B			5 2		
	Off Rebound %	23.8			f Reboun	d %	83.3	76.2		ebound %		5.6 44.4		
	3Pt Efficiency	+4.4		22.9 De	•		44	39	Pts/Sho	ot	1.	26 1.04		
	Technical Fouls	Jtown JCent		No No										
	Officials		Brow			ad Padon								
				, <b>,</b> .	,									

	Qtr 1	Qtr 2	Qtr 3	Qtr 4	OT 1	OT 2	OT 3	OT 4	Total
Jeffersontown Chargers	15	16	19	18	0	0	0	0	68
Johnson Central Eagles	9	11	16	13	0	0	0	0	49

**Largest Lead** JCent 39 Jtown 61 (22 pts) **Lead Changes** 2 **Number of Ties** 1 **Comments:** None

# **FIRST HALF**



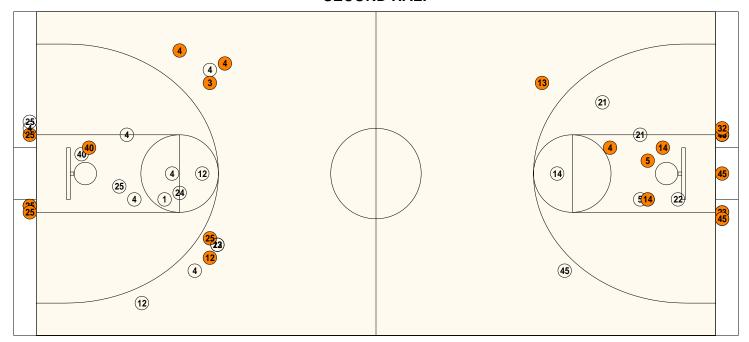
# **Johnson Central**

Pts Pts **Shooting** 2FG 8/17 (47.1%) Pts/Shot 1.00 16 3FG 1/2 (50.0%) 2nd Eff Pts 2 Pts off TO's TFG 9/19 (47.4%) 3 FT 1/3 (33.3%) 1 3Pt Eff +18.6 Scoring Distribution: 2FG 80.0% 3FG 15.0% FT 5.0%

# Jeffersontown

Pts Pts **Shooting** 2FG 9/17 (52.9%) Pts/Shot 1.19 18 3FG 3/7 (42.9%) 2nd Eff Pts 0 TFG 12/24 (50.0%) Pts off TO's 13 FT 4/5 (80.0%) 3Pt Eff +7.6 Scoring Distribution: 2FG 58.1% 3FG 29.0% FT 12.9%

# **SECOND HALF**



#### **Johnson Central**

2FG 5/15 (33.3%) 10s Pts/Shot 1.07 3FG 5/10 (50.0%) 15 2nd Eff Pts 0 TFG 10/25 (40.0%) Pts off TO's 9 FT 4/4 (100%) 4 3Pt Eff +27.8 Scoring Distribution: 2FG 34.5% 3FG 51.7% FT 13.8%

#### **Jeffersontown**

 2FG 12/18 (66.7%)
 24s Pts/Shot
 1.37

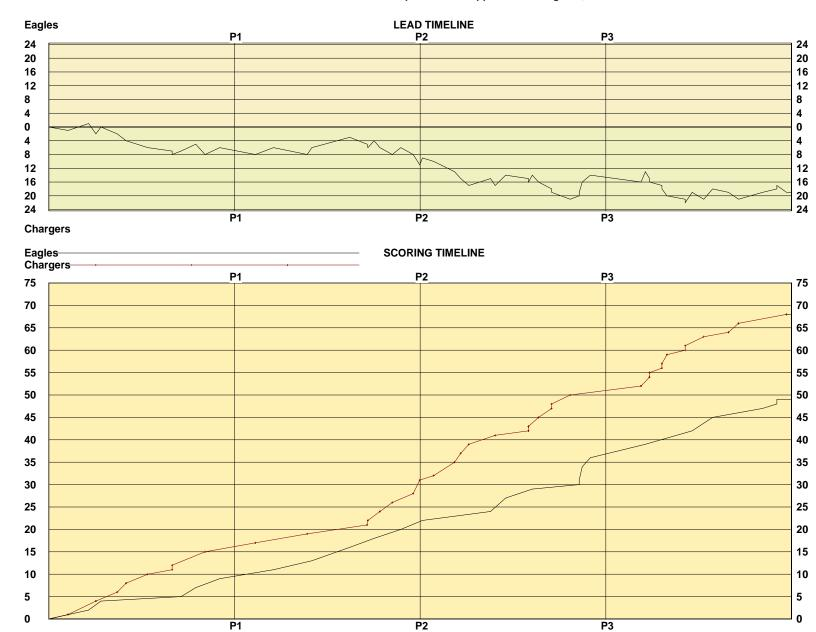
 3FG 1/2 (50.0%)
 3 2nd Eff Pts
 0

 TFG 13/20 (65.0%)
 Pts off TO's
 12

 FT 10/15 (66.7%)
 10 3Pt Eff
 +5.6

 Scoring Distribution: 2FG 64.9%
 3FG 8.1%
 FT 27.0%

KHSAA Basketball - Scoring Timeline Report
Johnson Central Eagles vs. Jeffersontown Chargers
DATE: 03/15/2006 TIME: 6:30 pm SITE: Rupp Arena-Lexingtonk, KY



Largest Lead JCent 39 Jtown 61 (22 pts) Lead Changes 2 Number of Ties 1

# KHSAA Basketball - Play by Play Report - Scoring Only (pg 1) Johnson Central Eagles vs. Jeffersontown Chargers Date: 03/15/2006 Time: 6:30 pm Site: Rupp Arena-Lexingtonk, KY Attendance: N

Name	Action	Action	Score	С	lock	Diff	Name	Action	Action
J Meek K Rice	Personal Foul FG Made	- 1011011	0-1 2-1	1	7:10	-1 (L1) +1 (L2)	T Coleman	FT Made	- 1011011
K KICE	1 G Made		2-1	1		-2 (L3)	N Gagel	3Pt Made	R Basey Assist
K Rice	FG Made	T Whitaker Assist	4-4	1		(T1)			,
			4-6	1	5:03		N Gagel	Layup Made	C Ware Assist
			4-8	1	4:40	-4	N Gagel	Layup Made	
			4-10	1	3:44	-6	T Coleman	FG Made	R Basey Assist
			4-11	1	2:41	-7	B Rice	FT Made	
			4-12	1	2:41	-8	B Rice	FT Made	
J McCarty	FT Made		5-12	1	2:18	-7			
K Rice	FG Made		7-12	1	1:40	-5			
			7-15	1	1:16	-8	N Gagel	3Pt Made	B Rice Assist
J Murray	Layup Made		9-15	1	0:38	-6			
		End of Per	riod Summ	ary	Eagles	9 Charg	jers 15		
	gest Lead: Eagles 4 C							Lead Changes:	
Lead	l in Period: Eagles 4 C			т		_	Lead	Changes: 2 Ties	
	8 for 8 oppo				rnovers			1 for 0 oppo	•
	1 for 2 pts 4/6 for 66.7 %							1 for 0 pt	
					ld Goal			5/12 for 41.	
	1/3 for 33.3	%		Fre	e Throv	VS		3/4 for 75.0	0 %
			9-17	2	7:06		R Basey	Layup Made	
J McCarty	FG Made		11-17	2	6:19	-			
			11-19	2	4:52	-	R Basey	FG Made	
J Blanton	FG Made		13-19	2	4:40	-			
J McCarty	3Pt Made		16-19	2	3:02				
			16-21	2	2:17		C Ware	FG Made	D Easley Assist
			16-22	2	2:15	-	C Ware	FT Made	
S Music	FG Made		18-22	2	1:59				
			18-24	2	1:44	-	C Ware	FG Made	
			18-26	2	1:12	_	D Easley	Layup Made	
J Meek	Layup Made	K Rice Assist	20-26	2	0:50	-			
			20-28	2	0:18	-	C Ware	FG Made	
			20-31	2	0:01	-11	D Easley	3Pt Made	B Rice Assist
_		End of Peri	iod Summa	ary I	Eagles	20 Char	gers 31		
	est Lead: Eagles 20 C							Lead Changes:	
Lead i	in Period: Eagles 20 C			_			Lead	Changes: 0 Ties	
	4 for 5 oppo	•			rnovers	_		6 for 3 oppo	
	1 for 0 pts				Chanc			1 for 0 pt	
	5/13 for 38.5 0/0 for 0.00				ld Goal e Throv			7/12 for 58. 1/1 for 100	
	3/0 101 0.00	,•		. 10		.5		1,71101100	
R Fannin	Layup Made	J McCarty Assist	22-31	3	7:54				
			22-32	3	7:25		T Coleman	FT Made	
			22-35	3	6:31	_	N Gagel	3Pt Made	R Basey Assist
			22-37	3	6:15		T Coleman	Layup Made	R Basey Assist
			22-30	3	E.E.1	_17	D Eacloy	Dunk Mada	

5:54 -17

4:58 -15

4:46 -17

22-39

24-39

24-41

K Rice

FG Made

3

3

3

D Easley

T Coleman

Dunk Made

FG Made

# KHSAA Basketball - Play by Play Report - Scoring Only (pg 2) Johnson Central Eagles vs. Jeffersontown Chargers

Date: 03/15/2006 Time: 6:30 pm Site: Rupp Arena-Lexingtonk, KY Attendance: N

Name	Action	Action	Score	CI	ock	Diff	Name	Action	Action
J Murray	3Pt Made	J Blanton Assist	27-41	3	4:19	-14			
			27-42	3	3:20	-15	C Ware	FT Made	
			27-43	3	3:20	-16	C Ware	FT Made	
I Welch	Layup Made	J Blanton Assist	29-43	3	3:10	-14			
			29-45	3	2:54	-16	T Coleman	Layup Made	B Rice Assist
			29-47	3	2:20	-18	R Basey	FG Made	
S Johnson	Personal Foul		29-48	3	2:20	-19	R Basey	FT Made	
			29-50	3	1:32	-21	B Rice	Layup Made	
R Fannin	FT Made		30-50	3	1:09	-20			
R Fannin	FT Made		31-50	3	1:09	-19			
J McCarty	3Pt Made		34-50	3	1:01	-16			
I Welch	Layup Made	S Music Assist	36-50	3	0:40	-14			

	, ,										
	est Lead: Eagles 29 ( in Period: Eagles 29 5 for 6 oppo 1 for 0 pt 6/13 for 46, 2/2 for 100	Chargers 50 (21 pts) o pts ts .2 %	2	Turn nd C Field	overs hances Goals Throws	6 Ch	J	Lead Changes: 3 Ties: 1 Lead Changes: 0 Ties: 0 (this period) 7 for 7 oppo pts 2 for 0 pts 7/11 for 63.6 % 4/8 for 50.0 %			
			36-52	4	6:29	-16	D Easley	Layup Made			
J McCarty	3Pt Made	T Whitaker Assist	39-52	4	6:18	-13					
			39-54	4	6:07	-15	C Ware	FG Made			
			39-55	4	6:07	-16	C Ware	FT Made			
			39-56	4		-17	C Ware	FT Made			
			39-57	4	5:35	-18	C Ware	FT Made			
			39-59	4	5:22	-20	D Easley	Layup Made			
			39-60	4	4:35	-21	C Ware	FT Made			
			39-61	4	4:35	-22	C Ware	FT Made			
I Welch	3Pt Made	J Blanton Assist	42-61	4	4:17	-19					
			42-63	4	3:47	-21	T Coleman	FG Made	D Easley Assist		
J Blanton	3Pt Made		45-63	4	3:24	-18					
			45-64	4		-19	C Ware	FT Made			
			45-66	4		-21	D Richards	on Layup Made	B Rice Assist		
I Welch	Layup Made		47-66	4	1:15						
J Murray	FT Made		48-66	4	0:38						
J Murray	FT Made		49-66	4	0:38	-17					
ĺ			49-68	4	0:13	-19	T McIntosh	FG Made	D Pierrot Assist		

### End of Period Summary Eagles 49 Chargers 68

Largest Lead: Eagles 39 Chargers 61 (22 pts) Lead in Period: Eagles 39 Chargers 61 (22 pts) 7 for 6 oppo pts 1 for 0 pts

7 for 6 oppo pts 1 for 0 pts 4/12 for 33.3 % 2/2 for 100 % Turnovers 2nd Chances Field Goals Free Throws Lead Changes: 3 Ties: 1
Lead Changes: 0 Ties: 0 (this period)
9 for 2 oppo pts
1 for 0 pts
6/9 for 66.7 %

6/7 for 85.7 %

03/15/2006 6:30 pm Final Box Score Rupp Arena

	AL BASKETBALL BOX SO ontown Chargers vs John	son C	entral E	agles			Final B	ox Sco	re					Le	dington	k, KY		
No. Jeffersontown Chargers		al FG	3-point		Free	throw	R	ebound	ds	F	TP		Α	то	BLK	STL	MIN	
	Deficisoritown Chargers	FG	FGA	FG	FGA	FT	FTA	Off	Def	Tot	'					BLK	312	IVIIIV
2	Rodney Trowel	0	0	0	0	0	0	0	0	0	0	0		0	1	0	0	0:38
4	Takorey McIntosh	1	1	0	0	0	0	0	0	0	0	2		0	0	0	0	0:38
5	Ceedrick Ware	4	7	0	0	9	12	1	5	6	2	17		1	4	0	2	22:03
10	Dallas Hardin	0	0	0	0	0	0	0	0	0	0	0		0	0	0	0	0:38
13	Nick Gagel	5	7	3	5	0	0	1	1	2	1	13		0	0	0	1	18:33
45	Dale Easley	5	9	1	2	0	0	0	2	2	1	11		2	5	0	2	27:18
21	Rashad Basey	3	9	0	1	1	1	1	2	3	3	7		4	7	0	1	26:58
14	Thomas Coleman	5	6	0	0	2	5	0	5	5	2	12		0	2	3	1	23:57
23	Buddie Rice	1	2	0	0	2	2	0	2	2	0	4		4	2	0	0	19:16
32	Don Richardson	1	2	0	1	0	0	0	2	2	2	2		0	2	0	1	15:29
22	Dean Pierrot	0	1	0	0	0	0	1	0	1	0	0		1	0	0	0	4:06
44	Brandon Cason	0	0	0	0	0	0	0	0	0	0	0		0	0	0	0	0:26
55	Jordan Reves	0	0	0	0	0	0	0	0	0	0	0	•	0	0	0	0	DNP
12	Dee Stanton	0	0	0	0	0	0	0	0	0	0	0		0	0	0	0	DNP
	Team (Included in Totals	5)						1	1	2			•		0			•
	Totals	25	44	4	9	14	20	5	20	25	11	68		12	23	3	8	160
	FT%:		half 4	- 5 (80	.0%)	2nd	half 1	0 - 15 (	66.7%	) Gar	me 14	- 20 (70	0.0%)	5				
		Tota	al FG	3-p	oint	Free	throw	R	ebound	ds								
No.	Johnson Central Eagles	Tota FG	FGA	3-p FG	oint FGA	Free FT	throw FTA	R Off	ebound Def	ds Tot	F	TP		Α	то	BLK	STL	MIN
<b>No.</b>	Johnson Central Eagles Tyler Whitaker		_				1				<b>F</b>	<b>TP</b> 0		<b>A</b>	<b>TO</b>	<b>BLK</b> 0	<b>STL</b> 0	MIN 15:33
	· ·	FG	FGA	FG	FGA	FT	FTA	Off	Def	Tot	-							
1	Tyler Whitaker	<b>FG</b> 0	FGA 1	<b>FG</b>	<b>FGA</b> 0	<b>FT</b> 0	<b>FTA</b> 0	Off 0	<b>Def</b>	Tot 0	1	0		2	6	0	0	15:33 15:13
1 3	Tyler Whitaker Justin Murray	<b>FG</b> 0 2	<b>FGA</b> 1 2	<b>FG</b> 0	<b>FGA</b> 0 1	<b>FT</b> 0 2	<b>FTA</b> 0 2	<b>Off</b> 0 0	<b>Def</b> 0 1	<b>Tot</b> 0 1	1 0	0 7		2	6	0	0	15:33 15:13 27:52
1 3 4	Tyler Whitaker Justin Murray Jamie McCarty	<b>FG</b> 0 2 4	<b>FGA</b> 1 2 12	<b>FG</b> 0 1 3	<b>FGA</b> 0 1 5	FT 0 2 1	<b>FTA</b> 0 2 3	Off 0 0	<b>Def</b> 0 1 2	Tot 0 1 2	1 0 2	0 7 12		2 0 1	6 5 2	0 0 0	0 1 2	15:33 15:13 27:52 DNP
1 3 4 5	Tyler Whitaker Justin Murray Jamie McCarty John Turner	FG 0 2 4 0	FGA 1 2 12 0	FG 0 1 3 0	FGA 0 1 5	FT 0 2 1 0	FTA 0 2 3 0	Off 0 0 0	Def 0 1 2 0	Tot 0 1 2 0	1 0 2 0	0 7 12 0		2 0 1 0	6 5 2 0	0 0 0 0	0 1 2 0	15:33 15:13 27:52 DNP 12:29
1 3 4 5	Tyler Whitaker Justin Murray Jamie McCarty John Turner Justin Blanton	FG 0 2 4 0 2	FGA  1 2 12 0 5	FG 0 1 3 0 1	FGA 0 1 5 0	FT 0 2 1 0 0	FTA 0 2 3 0 0	Off 0 0 0 0	Def 0 1 2 0 0	Tot 0 1 2 0 0	1 0 2 0	0 7 12 0 5		2 0 1 0 3	6 5 2 0 2	0 0 0 0	0 1 2 0	15:33 15:13 27:52 DNP 12:29 21:12
1 3 4 5 12 40	Tyler Whitaker Justin Murray Jamie McCarty John Turner Justin Blanton Kyle Rice	FG 0 2 4 0 2 4	FGA 1 2 12 0 5 10	FG 0 1 3 0 1 0	FGA 0 1 5 0 3	FT 0 2 1 0 0 0 0	FTA 0 2 3 0 0 0	Off 0 0 0 0 0 0 0	Def 0 1 2 0 0 4	Tot 0 1 2 0 0 4	1 0 2 0 1 5	0 7 12 0 5 8		2 0 1 0 3	6 5 2 0 2 3	0 0 0 0 0	0 1 2 0 0	15:33 15:13 27:52 DNP 12:29 21:12
1 3 4 5 12 40 22	Tyler Whitaker  Justin Murray  Jamie McCarty  John Turner  Justin Blanton  Kyle Rice  Ryan Fannin	FG 0 2 4 0 2 4 1	FGA  1 2 12 0 5 10 1	FG 0 1 3 0 1 0 0 0	FGA 0 1 5 0 3 0	FT 0 2 1 0 0 0 2 2	FTA 0 2 3 0 0 0 2	Off 0 0 0 0 0 0 1	Def 0 1 2 0 0 4 3	Tot 0 1 2 0 0 4 4 4	1 0 2 0 1 5	0 7 12 0 5 8 4		2 0 1 0 3 1	6 5 2 0 2 3 0	0 0 0 0 0 0	0 1 2 0 0 0	15:33 15:13 27:52 DNP 12:29 21:12 20:52 13:43
1 3 4 5 12 40 22 25	Tyler Whitaker Justin Murray Jamie McCarty John Turner Justin Blanton Kyle Rice Ryan Fannin lan Welch	FG 0 2 4 0 2 4 1 4	FGA  1 2 12 0 5 10 1 7	FG 0 1 3 0 1 0 0 1 1	FGA 0 1 5 0 3 0 1	FT 0 2 1 0 0 0 0 2 0 0	FTA 0 2 3 0 0 0 2 2 0 0	Off 0 0 0 0 0 0 1 1	Def 0 1 2 0 0 4 3 4	Tot 0 1 2 0 0 4 4 5 5	1 0 2 0 1 5 2	0 7 12 0 5 8 4		2 0 1 0 3 1 0	6 5 2 0 2 3 0	0 0 0 0 0 0 0	0 1 2 0 0 0 0 2 4	15:33 15:13 27:52 DNP 12:29 21:12 20:52 13:43 12:25
1 3 4 5 12 40 22 25 23	Tyler Whitaker Justin Murray Jamie McCarty John Turner Justin Blanton Kyle Rice Ryan Fannin lan Welch Jesse Meek	FG 0 2 4 0 2 4 1 4 1	FGA  1  2  12  0  5  10  1  7  3	FG 0 1 3 0 1 0 0 1 0 0 0 0 0 0 0 0 0 0 0 0	FGA 0 1 5 0 3 0 1 1 2	FT 0 2 1 0 0 0 0 2 0 0 0	FTA 0 2 3 0 0 0 2 0 0 0 0	Off 0 0 0 0 0 0 1 1 0	Def 0 1 2 0 0 4 3 4	Tot 0 1 2 0 4 4 5 2	1 0 2 0 1 5 2 2 3	0 7 12 0 5 8 4 9		2 0 1 0 3 1 0 0	6 5 2 0 2 3 0 0	0 0 0 0 0 0 0 1	0 1 2 0 0 0 2 4	15:33 15:13 27:52 DNP 12:29 21:12 20:52 13:43 12:25 9:42
1 3 4 5 12 40 22 25 23 24	Tyler Whitaker Justin Murray Jamie McCarty John Turner Justin Blanton Kyle Rice Ryan Fannin lan Welch Jesse Meek Sean Music	FG 0 2 4 0 2 4 1 4 1 1 1	FGA  1 2 12 0 5 10 1 7 3 2	FG 0 1 3 0 1 0 0 1 0 0 0 0	FGA 0 1 5 0 3 0 1 1 2 0	FT 0 2 1 0 0 0 2 0 0 0 0	FTA 0 2 3 0 0 0 2 0 0 0 0 2 0 0	Off 0 0 0 0 0 1 1 0 0	Def 0 1 2 0 0 4 3 4 2 0 0	Tot 0 1 2 0 0 4 4 5 2 0 0	1 0 2 0 1 5 2 2 3	0 7 12 0 5 8 4 9		2 0 1 0 3 1 0 0 0	6 5 2 0 2 3 0 0 2 3	0 0 0 0 0 0 0 1 0	0 1 2 0 0 0 2 4 0	15:33 15:13 27:52 DNP 12:29 21:12 20:52 13:43 12:25 9:42 5:41
1 3 4 5 12 40 22 25 23 24 43	Tyler Whitaker Justin Murray Jamie McCarty John Turner Justin Blanton Kyle Rice Ryan Fannin lan Welch Jesse Meek Sean Music Shawn Johnson	FG 0 2 4 0 2 4 1 1 4 1 1 0 0	FGA  1 2 12 0 5 10 1 7 3 2 1	FG 0 1 3 0 1 0 0 1 0 0 0 0	FGA 0 1 5 0 3 0 1 2 0	FT 0 2 1 0 0 0 0 0 0 0 0 0 0 0 0 0 0 0 0 0	FTA 0 2 3 0 0 0 2 0 0 0 0 0 0 0 0	Off 0 0 0 0 0 1 1 0 0 1	Def 0 1 2 0 0 0 4 3 4 2 0 0 0	Tot 0 1 2 0 0 4 4 5 2 0 1 1	1 0 2 0 1 5 2 2 3 2	0 7 12 0 5 8 4 9 2 2		2 0 1 0 3 1 0 0 0	6 5 2 0 2 3 0 0 2 3 1	0 0 0 0 0 0 1 0 0	0 1 2 0 0 0 2 4 0 1	15:33 15:13 27:52 DNP 12:28 21:12 20:52 13:43 12:28 9:42 5:41
1 3 4 5 12 40 22 25 23 24 43 14	Tyler Whitaker Justin Murray Jamie McCarty John Turner Justin Blanton Kyle Rice Ryan Fannin lan Welch Jesse Meek Sean Music Shawn Johnson Joe Whitaker	FG 0 2 4 0 2 4 1 1 1 0 0 0	FGA  1 2 12 0 5 10 1 7 3 2 1	FG 0 1 3 0 1 0 0 0 0 0 0 0	FGA 0 1 5 0 3 0 0 1 2 0 0 0	FT 0 2 1 0 0 0 0 0 0 0 0 0 0 0 0 0 0 0 0 0	FTA 0 2 3 0 0 0 0 0 0 0 0 0 0 0 0 0 0	Off 0 0 0 0 0 0 1 1 0 0 1	Def 0 1 2 0 0 4 3 4 2 0 0 0 0	Tot 0 1 2 0 0 4 4 5 2 0 1	1 0 2 0 1 5 2 2 3 2 1	0 7 12 0 5 8 4 9 2 2 0		2 0 1 0 3 1 0 0 0 1 0	6 5 2 0 2 3 0 0 2 3 1	0 0 0 0 0 0 0 1 0 0 0	0 1 2 0 0 0 2 4 0 1	15:33 15:13 27:52 DNP 12:29 21:12 20:52 13:43 12:29 9:42 5:41 1:48
1 3 4 5 12 40 22 25 23 24 43 14	Tyler Whitaker Justin Murray Jamie McCarty John Turner Justin Blanton Kyle Rice Ryan Fannin lan Welch Jesse Meek Sean Music Shawn Johnson Joe Whitaker James Blankenship	FG 0 2 4 0 2 4 1 1 1 0 0 0 0	FGA  1 2 12 0 5 10 1 7 3 2 1 0 0	FG 0 1 3 0 1 0 0 1 0 0 0 0 0 0 0 0 0	FGA 0 1 5 0 3 0 0 1 2 0 0 0 0	FT 0 2 1 0 0 0 0 0 0 0 0 0 0 0 0 0 0 0 0 0	FTA 0 2 3 0 0 0 0 0 0 0 0 0 0 0 0 0 0	Off 0 0 0 0 0 1 1 0 0 1 0 0	Def 0 1 2 0 0 4 3 4 2 0 0 0 0 0 0	Tot 0 1 2 0 0 4 4 5 2 0 1 0 0	1 0 2 0 1 5 2 2 3 2 1 0	0 7 12 0 5 8 4 9 2 2 0 0		2 0 1 0 3 1 0 0 0 0 1 0	6 5 2 0 2 3 0 0 2 3 1 0	0 0 0 0 0 0 0 1 0 0 0 0	0 1 2 0 0 0 2 4 0 1 0	15:33 15:13 27:52 DNP 12:29 21:12 20:52 13:43 12:25 9:42 5:41 1:48 0:38
1 3 4 5 12 40 22 25 23 24 43 14 10	Tyler Whitaker Justin Murray Jamie McCarty John Turner Justin Blanton Kyle Rice Ryan Fannin lan Welch Jesse Meek Sean Music Shawn Johnson Joe Whitaker James Blankenship Zach Sergent	FG 0 2 4 0 2 4 1 1 1 0 0 0 0 0 0	FGA  1 2 12 0 5 10 1 7 3 2 1 0 0 0	FG 0 1 3 0 1 0 0 0 0 0 0 0 0 0 0 0 0 0 0 0	FGA 0 1 5 0 3 0 0 1 2 0 0 0 0 0	FT 0 2 1 0 0 0 0 0 0 0 0 0 0 0 0 0 0 0 0 0	FTA 0 2 3 0 0 0 0 2 0 0 0 0 0 0 0 0 0 0	Off 0 0 0 0 0 0 1 1 0 0 1 0 0	Def 0 1 2 0 0 4 3 4 2 0 0 0 0 0 0 0 0 0	Tot 0 1 2 0 0 4 4 5 2 0 1 0 0 0	1 0 2 0 1 5 2 2 3 2 1 0	0 7 12 0 5 8 4 9 2 2 0 0		2 0 1 0 3 1 0 0 0 0 1 0 0	6 5 2 0 2 3 0 0 2 3 1 0 0	0 0 0 0 0 0 0 1 0 0 0 0 0	0 1 2 0 0 0 2 4 0 1 0 0	15:33 15:13 27:52 DNP 12:29 21:12 20:52 13:43 12:25 9:42 5:41 1:48 0:38
1 3 4 5 12 40 22 25 23 24 43 14 10 13	Tyler Whitaker  Justin Murray  Jamie McCarty  John Turner  Justin Blanton  Kyle Rice  Ryan Fannin  lan Welch  Jesse Meek  Sean Music  Shawn Johnson  Joe Whitaker  James Blankenship  Zach Sergent  Jeremy Bratton	FG 0 2 4 0 2 4 1 4 1 1 0 0 0 0 0 0	FGA  1 2 12 0 5 10 1 7 3 2 1 0 0 0	FG 0 1 3 0 1 0 0 0 0 0 0 0 0 0 0 0 0 0 0 0	FGA 0 1 5 0 3 0 1 2 0 0 0 0 0 0 0	FT 0 2 1 0 0 0 0 0 0 0 0 0 0 0 0 0 0 0 0 0	FTA 0 2 3 0 0 0 2 0 0 0 0 0 0 0 0 0 0 0 0	Off 0 0 0 0 0 0 1 1 0 0 0 0 0 0 0 0 0 0 0	Def 0 1 2 0 0 4 3 4 2 0 0 0 0 0 0 0 0 0 0 0	Tot 0 1 2 0 0 4 4 5 2 0 1 0 0 0 0 0 0	1 0 2 0 1 5 2 2 3 2 1 0 0	0 7 12 0 5 8 4 9 2 2 0 0 0		2 0 1 0 3 1 0 0 0 0 0 0 0 0 0 0 0 0 0 0 0	6 5 2 0 2 3 0 0 2 3 1 0 0 0 0 0 0 0	0 0 0 0 0 0 1 0 0 0 0 0 0	0 1 2 0 0 0 2 4 0 1 0 0 0 0 0 0 0 0 0 0 0 0 0 0 0 0 0	15:33

Total FG%:1st half 9 - 19 (47.4%) 2nd half 10 - 25 (40.0%) Game 19 - 44 (43.2%) Deadball 3Pt FG%: 1st half 1 - 2 (50.0%) 2nd half 5 - 10 (50.0%) Game 6 - 12 (50.0%) rebounds FT%: 1st half 1 - 3 (33.3%) 2nd half 4 - 4 (100%) Game 5 - 7 (71.4%) 2

Technical Fouls: None Attendance: N

Officials: Tonie Brown, Tony Beard, Thad Padon

Score by Period	1st	2nd	3rd	4th	Final	Record	Overall	Conf
Jeffersontown Chargers	15	16	19	18	68	Chargers		
Johnson Central Eagles	9	11	16	13	49	Eagles		

**Eagles Chargers Eagles Chargers Eagles Chargers** 0 Bench Points
12 Free Throw Po Points off Turnovers 12 Second Effort Points 2 Bench Points 23
Free Throw Points 5 25 8 Points in the Paint 20 30 3 Point Points 18 14 1.04 3pt Efficiency +22.9 +4.4 Points/Shot 1.26 **Defensive Stops** 39 44 Largest Lead 39 61 (22 pts) Lead Changes **Number of Ties**